

Pick, Pay, and Go.

SMART VENDOR



SMART TECHNOLOGY

Makes it Fast and Easy to Grab Drinks on The Go! The Frictionless Technology and Full Product Portfolio Provides a Very Intuitive Experience for Consumers.

SPECIFICATIONS

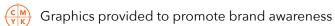
- **Exterior Dimensions** (WDH): 30" x 29.625" x 78.625"
- Internal Volume: 23.6 cu.ft.
- Footprint: 6.2 sq.ft.

FEATURES

- Tap, Swipe or Insert payment card to unlock the door, then **Pick** out (OR put back) as many items as desired. When finished close door, Payment is charged and...You're Ready To Go!
- Ease of use and allowance for broad product assortment brings consumers back again and again. Testing shows up to 80% revenue increase.
- Reliable, automatic product recognition technology with 99% **accuracy**, limited shrink, and industry-standard cashless system.







Factory integrated lock mechanism that secures the door closed, and unlocks with payment authorization.

Durable pre-painted, chip resistant, steel cabinet with heavy-duty, NSF approved, interior liner

NSF approved interior analog thermometer allows packaged perishable goods to be merchandised safely

Adjustable temperature control

CERTIFICATIONS

110-120V/60Hz









- **UL471**
- **NSF/ANSI-25:** Vending Machines For Food & Beverages
- **FCC** Certified
- **ENERGY STAR®** Qualified

8825 Boston Place, Rancho Cucamonga CA 91730

Toll Free: 877.307.2665 | West Coast: 909.447.8254 | East Coast: 803.908.4391

www.idw.global

Last Updated: February 17, 2025 4:17 PM

The specifications contained herein are for illustrative marketing purposes only and are not intended to be relied upon in whole or in part. All creative works are the sole property of IDW, LLC. Any reproduction in part or as a whole without written permission from IDW, LLC is prohibited.





G-28

SMART VENDOR

ADDITIONAL FEATURES

- High density environmentally friendly insulation
- Climate-friendly natural refrigerant
- Forced air refrigeration system for fast product temperature pull down
- Double-paned, low "E", self-closing glass door
- 9' Heavy duty power cord
- White interior & shelves

3	Refrigerant	R290
7	Amps	2.7
Ę	Volts/Hz	110-120V/60H
4	Compressor HP	1/3

PACKOUT CAPACITIES	KOUT CAPACITIES
---------------------------	------------------------

		Facings		Deep	Total Capacity	Total Rows
	9 Shelves	10	Х	8	= 800*	10
12oz Can	Base	10	Х	8		
8	7 Shelves	10	Х	8	= 650	8
16oz Can	Base	10	Х	9		
20 oz PET	6 Shelves	9	х	8	= 432**	6
* # # # # # # # # # # # # # # # # # # #						

 * Additional shelves, beyond what is supplied with the cooler, may be required to achieve this maximum pack-out.

 ** 20oz pack-outs may vary depending on package size.

Exterior (WDH)
Interior (WDH)
Shelf (WD)
Internal Volume

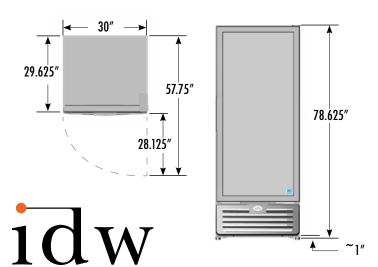
30" x 29.625" x 78.625" 26.5" x 25.125" x 63.75" 25.875" x 23.25"

23.6 cu.ft.

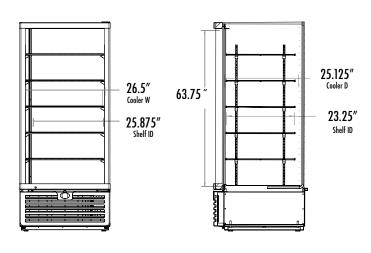
Gross Weight 361.5 lbs
Net Weight 306 lbs
Carton Dims (WDH) 30.75" x 3

Shipping Options (Floor Loaded) 30.75" x 31" x 84.5" 1 20' ~21 40'HQ ~42 53' ~??

EXTERIOR DIMENSIONS



INTERIOR DIMENSIONS



8825 Boston Place, Rancho Cucamonga CA 91730

Toll Free: 877.307.2665 | West Coast: 909.447.8254 | East Coast: 803.908.4391

www.idw.global

Last Updated: February 17, 2025 4:17 PM