# G11-54 UPRIGHT COOLER

#### **FEATURES**

- Exterior Dimensions (WDH): 16.25" x 17.375" x 54"
- Internal Volume: 3.2 cu.ft.
- Footprint: 1.8 sq.ft.
- Slim Size Footprint With Only 54" in Height. This Cooler Can Be Placed Anywhere!
- Dynamic LED Lighting In Door Provides Enhanced Product Illumination While Greatly Reducing Energy Consumption
- Forced Air Refrigeration System for Fast Product Temperature Pull Down
- Optional Side Decals for Branding Awareness
- High Density Environmentally Friendly Insulation
- Climate-Friendly Natural Refrigerant
- 4 Fully Adjustable Powder-Coated Metal Shelves
- Double-Paned, Low "E", Self-Closing Glass Door
- Standard Locking Mechanism Built-in for Security When Needed
- Durable Pre-Painted, Chip Resistant, Steel Cabinet
- Heavy-Duty, NSF Approved, Interior Liner
- NSF Approved Interior Analog Thermometer Allows Packaged Perishable Foods to be Merchandised Safely
- Adjustable Temperature Control
- 9' Heavy Duty Power Cord



**G-SERIES** 

## CERTIFICATIONS

110-120V/60Hz

- UL471
  - NSF/ANSI-7:

Type 2 Display Refrigerator

NSE/ANSI 7



The specifications contained herein are for illustrative marketing purposes only and are not intended to be relied upon in whole or in part. All creative works are the sole property of IDW, Inc. Any reproduction in part or as a whole without written permission from IDW, Inc. is prohibited.

#### **TECH SPECS**

Refrigerant	R600a
Amps	2.6
Volts/Hz	110-120V/60Hz
Compressor HP	1/7

## **DIMENSIONS** –

Exterior (WDH)	16.25″ x 17.375″ x 54″
Interior (WDH)	12.25″ x 11.5″ x 39.125″
Shelf (WD)	11″ x 8.25″
Internal Volume	3.2 cu.ft.

### **SHIPPING SPECS**

Gross Weight	174 lbs
Net Weight	154 lbs
Carton Dims (WDH)	16.75″ x 18″ x 59.5″
Units per Pallet	1
Shipping Options (Floor Loaded)	20' ~65 40'HQ ~135 53' ~185

#### **PACKOUT CAPACITIES -**

		Facings		Deep	Total Capacity	Total Rows
12ex Can	5 Shelves + Base	4	х	3	= 72*	6
San Can	4 Shelves + Base	4	x	3	= 60	5
20 42 FF	3 Shelves + Base	4	x	3	= 48**	4

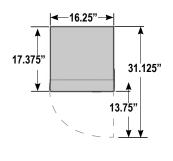
Last Updated: July 12, 2024 2:10 PM

\* Additional shelves, beyond what is supplied with the cooler, may be required to achieve this maximum pack-out.
\*\* 20oz pack-outs may vary depending on package size.

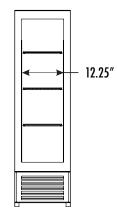
w.idw

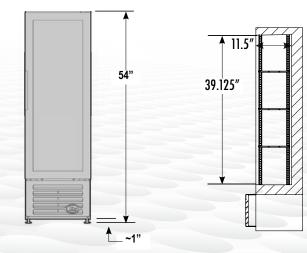


#### **EXTERIOR DIMENSIONS**



#### INTERIOR DIMENSIONS





The specifications contained herein are for illustrative marketing purposes only and are not intended to be relied upon in whole or in part. All creative works are the sole property of IDW, Inc. Any reproduction in part or as a whole without written permission from IDW, Inc. is prohibited.



