



FEATURES

- Exterior Dimensions (WDH): 18.25" x 20.25" x 34.75"
- Internal Volume: 3.48 ft³
- Footprint: 2.6 sq. ft.
- Dynamic LED Lighting In Door Provides Enhanced Product Illumination While Greatly Reducing Energy Consumption
- Forced Air Refrigeration System For Fast Product Temperature Pull Down
- Optional Side Decals for Branding Awareness
- High Density Environmentally Friendly Insulation
- Climate-Friendly Natural Refrigerant
- 2 Adjustable Powder-Coated Metal Shelves
- Double-Paned, Low "E", Self-Closing Glass Door
- Durable Pre-Painted, Chip Resistant, Steel Cabinet
- Heavy-Duty, NSF Approved, Interior Liner
- NSF Approved Interior Analog Thermometer Allows Packaged Perishable Foods to be Merchandised Safely
- Adjustable Temperature Control
- 9' Heavy Duty Power Cord



CERTIFICATIONS

110-120V/60Hz



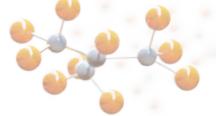






- UL471
- NSF/ANSI-7: Type 2 Display Refrigerator
- ENERGY STAR® Qualified







TECH SPECS

R600a Refrigerant .78A **Amps**

Volts/Hz 110-120V/60Hz

Compressor HP 1/6

DIMENSIONS

Exterior (WDH) 18.25" x 20.25" x 34.75"

Interior (WDH) 15" x 11.625" x 30.5"

Upper Shelf (WD) 14.25" x 11"

Lower Shelf (WD) 14.25" x 9.75"

3.48 ft³ **Internal Volume**

SHIPPING SPECS

Gross Weight 102 lbs **Net Weight** 93 lbs

Carton Dims (WDH) 20" x 22.5" x 37.25"

Units per Pallet 8

Shipping Options 20'~88 (Floor Loaded) 40'HQ ~184 53'~208

PACKOUT CAPACITIES

		Facings		Deep	Total Capacity	Total Rows
12oz Can	3 Shelves	5	Х	4	= 75*	4
	Base	5	Х	3		
16oz Can	3 Shelves	5	Х	4	= 75*	4
	Base	5	Х	3		
20 02 1	2 Shelves	5	х	4	= 55**	3
	Base	5	х	3		

^{*} Additional shelves, beyond what is supplied with the cooler, may be required to achieve this maximum pack-out.

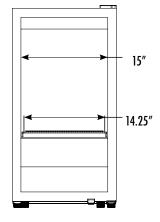
COUNTERTOP COOLER

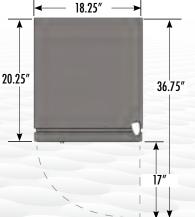


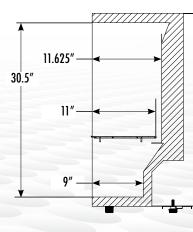
EXTERIOR DIMENSIONS

INTERIOR DIMENSIONS















²⁰oz pack-outs may vary depending on package size.