### **GS-2.5** COUNTERTOP COOLER

#### **FEATURES**

- Exterior Dimensions (WDH): 18.25" x 20.25" x 27.75"
- Internal Volume: 2.45 ft<sup>3</sup>
- Footprint: 2.6 Square Feet
- Dynamic LED Lighting In Door Provides Enhanced Product Illumination While Greatly Reducing Energy Consumption
- Forced Air Refrigeration System For Fast Product Temperature Pull Down
- Optional Side Decals for Branding Awareness
- High Density Environmentally Friendly Insulation
- Climate-Friendly Natural Refrigerant
- 1 Adjustable Powder-Coated Metal Shelves
- Double-Paned, Low "E", Self-Closing Glass Door
- Durable Pre-Painted, Chip Resistant, Steel Cabinet
- Heavy-Duty, NSF Approved, Interior Liner
- NSF Approved Interior Analog Thermometer Allows Packaged Perishable Foods to be Merchandised Safely
- Adjustable Temperature Control
- 9' Heavy Duty Power Cord



**G-SERIES** 

# CERTIFICATIONS110-120V/60HzImage: Street St



The specifications contained herein are for illustrative marketing purposes only and are not intended to be relied upon in whole or in part. All creative works are the sole property of IDW, Inc. Any reproduction in part or as a whole without written permission from IDW, Inc. is prohibited.

#### **TECH SPECS**

Refrigerant	R600a
Amps	.78A
Volts/Hz	110-120V/60Hz
Compressor HP	1/6

#### **DIMENSIONS** -

Exterior (WDH)	18.25″ x 20.25″ x 27.75″
Interior (WDH)	15.125″ x 12″ x 23″
Shelf (WD)	14.25″ x 11.25″
Internal Volume	2.45 ft <sup>3</sup>

#### **SHIPPING SPECS**

Gross Weight	83 lbs
Net Weight	77 lbs
Carton Dims (WDH)	20.25" x 22.25" x 29.5"
Units per Pallet	12
Shipping Options (Floor Loaded)	20' ~132 40'HQ ~276 53' ~312

#### PACKOUT CAPACITIES

	Facings		Deep	Total Capacity	Total Rows
2 Shelves	5	х	4	554	2
Base	5	х	3	= 55*	3
2 Shelves	5	х	4	554	2
Base	5	х	3	= 55*	3
1 Shelf	5	x	4	= 35**	2
Base	5	х	3	- 55	
	Base 2 Shelves Base 1 Shelf	2 Shelves 5 Base 5 2 Shelves 5 Base 5 1 Shelf 5	2 Shelves5×Base5×2 Shelves5×Base5×1 Shelf5×	2 Shelves5x4Base5x32 Shelves5x4Base5x31 Shelf5x4	PacingsDeepCapacity2 Shelves5x4 $=55^{*}$ Base5x3 $=55^{*}$ Base5x4 $=55^{*}$ Base5x3 $=35^{**}$

\* Additional shelves, beyond what is supplied with the cooler, may be required to achieve this maximum pack-out. \*\* 20oz pack-outs may vary depending on package size.

0



The specifications contained herein are for illustrative marketing purposes only and are not intended to be relied upon in whole or in part. All creative works are the sole property of IDW, Inc. Any reproduction in part or as a whole without written permission from IDW, Inc. is prohibited.

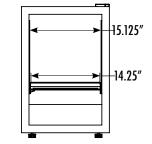
## **OUNTERTOP COOLER**

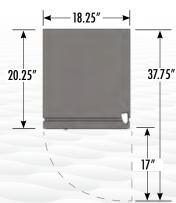


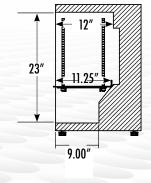
EXTERIOR DIMENSIONS

#### INTERIOR DIMENSIONS









8825 Boston Place, Rancho Cucamonga CA 91730 🕓 Toll: 877.307.2665 | Office: 909.447.8254 | Fax: 909.305.8756