

www.idw.globa

# G-Baby/GCG-Baby

### **COUNTERTOP COOLER**

# G-Series Coolers

# **FEATURES**

- Exterior Dimensions (WDH): 340 x 448 x 620 mm
- Internal Volume: 23.5 L
- Dynamic LED Lighting In Door Provides Enhanced Product Illumination While Greatly Reducing Energy Consumption
- Forced Air Refrigeration System For Fast Product Temperature Pull Down
- High Impact Side Panel Graphics
- High Density Environmentally Friendly Insulation
- Utilizes Climate-Friendly Natural Refrigerant
- 1 Fixed Powder-Coated Metal Shelves
- Double-Paned, Low "E", Self-Closing Glass Door
- LED Interior Lighting
- Durable Pre-Painted Steel Cabinet and Heavy Duty Inner Liner
- Adjustable Temperature Control
- 9' Heavy Duty Power Cord

### CERTIFICATIONS

#### 100v

- PSE (Japan; R600a)
- 220v
- CE (R134a)
- ROHS
- EMC (R134a)
- CB Scheme (R134a)



8825 Boston Place, Rancho Cucamonga CA 91730 | Toll: 877.307.2665 | Office: 909.447.8254 | Fax: 909.305.8756 | www.idw.global The specifications contained herein are for illustrative marketing purposes only and are not intended to be relied upon in whole or in part. All creative works are the sole property of IDW, Inc. Any reproduction in part or as a whole without written permission from IDW, Inc. is prohibited.

### **TECH SPECS**

Refrigerant	R600a	R134a
Amps	1.5	0.7
Volts/Hz	100V/50-60Hz	220-240V/50Hz
Compressor HP	1/10	1/10

### SHIPPING SPECS

Gross Weight Net Weight Carton Dims (WDH)	23 kg
Units per Pallet	
Shipping Options:	
Pallet Loaded	
	40′HQ ~465

# G-Baby/GCG-Baby

## **COUNTERTOP COOLER**

# **G-Series** Coolers



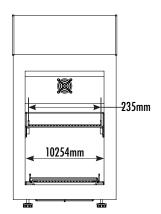


### EXTERIOR DIMENSIONS

620mm

**≜**~25.4mm

### **INTERIOR DIMENSIONS**



#### DIMENSIONS

Exterior (WDH): 340 x 448 x 620 mm

Interior (WDH): 254 x 235 x 370 mm

Shelves (WD): 235 x 207 mm

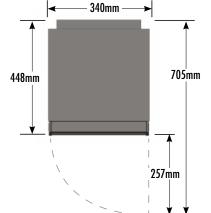
Internal Volume: 23.50 L

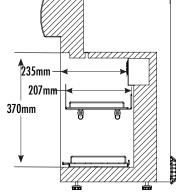
### PACKOUT CAPACITIES

		Facings		Deep	Total Capacity	Total Rows
355ml Can	2 Shelves	3	х	3	= 18	2
500ml Can	2 Shelves	3	х	3	= 18	2

w.idw

glot





8825 Boston Place, Rancho Cucamonga CA 91730 | Toll: 877.307.2665 | Office: 909.447.8254 | Fax: 909.305.8756 | www.idw.global The specifications contained herein are for illustrative marketing purposes only and are not intended to be relied upon in whole or in part. All creative works are the sole property of IDW, Inc. Any reproduction in part or as a whole without written permission from IDW, Inc. is prohibited.

Last Updated: December 21, 2018 2:20 PM