





•••••••

G-2.5/GS-2.5

COUNTERTOP COOLER

G-Series Coolers

FEATURES

- Exterior Dimensions (WDH): 463 x 527 x 705 mm
- Internal Volume: 69.37 L
- Dynamic LED Lighting In Door Provides Enhanced Product Illumination While Greatly Reducing Energy Consumption
- Forced Air Refrigeration System For Fast Product Temperature Pull Down
- High Impact Side Panel Graphics
- High Density Environmentally Friendly Insulation
- Utilizes Climate-Friendly Natural Refrigerant
- 1 Adjustable Powder-Coated Metal Shelves
- Double-Paned, Low "E", Self-Closing Glass Door
- LED Interior Lighting
- Durable Pre-Painted Steel Cabinet and Heavy Duty Inner Liner
- Adjustable Temperature Control
- 9' Heavy Duty Power Cord

CERTIFICATIONS

220v

- ROHS
- EMC (GS2.5, R134a)
- CB Scheme (GS2.5, R134a)



TECH SPECS

Refrigerant	R600a	R134a		
Amps	.4A	.9A		
Volts/Hz	220-240V/50Hz	220-240V/50Hz		
Compressor HP	1/6	1/10		

G-2.5/GS-2.5

COUNTERTOP COOLER

G-Series Coolers

igh Visibility LED

SHIPPING SPECS

Gross WeightNet Weight	35 kg
Carton Dims (WDH)	515x564x750mm
Units per Pallet	12
Shipping Options:	
Pallet Loaded	20′ ~88
	40′HQ ~276

DIMENSIONS

Exterior (WDH): 463 x 527 x 705 mm

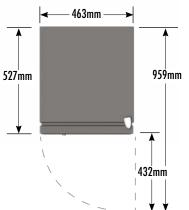
Interior (WDH): 384 x 305 x 584 mm

Shelf (WD): 362 x 286 mm

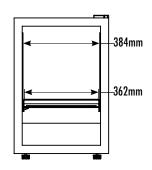
Internal Volume: 69.37 L

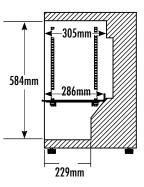
EXTERIOR DIMENSIONS





INTERIOR DIMENSIONS





PACKOUT CAPACITIES

		Facings		Deep	Total Capacity	Total Rows
355ml Can	2 Shelves	5	X	4	= 55*	3
	Base	5	Х	3		
500ml Can	2 Shelves	5	X	4	= 55*	3
	Base	5	Х	3		
S91ml PET	1 Shelf	5	х	4	= 35**	2
	Base	5	Х	3		

^{*}Additional shelves, beyond what is supplied with the cooler, may be required to achieve this maximum pack-out.