





G-10f/GCG-10f

UPRIGHT COOLER

G-Series Coolers

FEATURES

- Exterior Dimensions (WDH): 635 x 617 x 1372 mm
- Internal Volume: 266 L
- Dynamic LED Lighting In Door Provides Enhanced Product Illumination While Greatly Reducing Energy Consumption
- Forced Air Refrigeration System For Fast Product Temperature Pull Down
- High Impact Side Panel Graphics
- High Density Environmentally Friendly Insulation
- Utilizes Climate-Friendly Natural Refrigerant
- 3 Fully Adjustable Powder-Coated Metal Shelves
- Low Profile Evaporator Increases Interior Volume Providing Improved Product Pack-outs
- Double-Paned, Low "E", Self-Closing Glass Door
- LED Interior Lighting
- Durable Pre-Painted Steel Cabinet and Heavy Duty Inner Liner
- Adjustable Temperature Control
- 9' Heavy Duty Power Cord
- Reversible Door

CERTIFICATIONS

220v

- CE
- ROHS
- EMC
- SAA, MEPS Compliant (Australia)
- C-Tick (Australia)
- CB Scheme



8825 Boston Place, Rancho Cucamonga CA 91730 | Toll: 877.307.2665 | Office: 909.447.8254 | Fax: 909.305.8756 | www.idw.global The specifications contained herein are for illustrative marketing purposes only and are not intended to be relied upon in whole or in part. All creative works are the sole property of IDW, Inc. Any reproduction in part or as a whole without written permission from IDW, Inc. is prohibited.

TECH SPECS

Refrigerant	R290
Amps	1.7
Volts/Hz	220-240V/50Hz
Compressor HP	1/3

SHIPPING SPECS

Gross Weight Net Weight	
Carton Dims (WDH)	
Units per Pallet]
Shipping Options:	
	40'HQ ~54

DIMENSIONS

Exterior (WDH): 635 x 617 x 1372 mm

Interior (WDH): 543 x 445 x 972

Shelf (WD): 521 x 441 mm

Internal Volume: 266 L

PACKOUT CAPACITIES

-		Facings	-	Deep	Total Capacity	Total Rows
355ml Can	5 Shelves + Base	8	x	6	= 288*	6
500ml Can	4 Shelves + Base	8	х	6	= 240*	5
501ml PET	3 Shelves + Base	7	х	6	= 168**	4

* Additional shelves, beyond what is supplied with the cooler, may be required to achieve this maximum pack-out.

w.idw

G-10f/GCG-10f

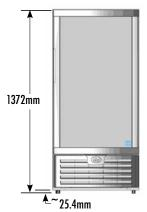
UPRIGHT COOLER

G-Series Coolers

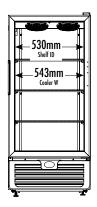


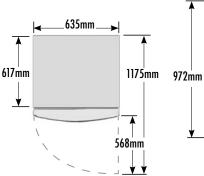


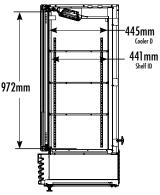
EXTERIOR DIMENSIONS



INTERIOR DIMENSIONS







8825 Boston Place, Rancho Cucamonga CA 91730 | Toll: 877.307.2665 | Office: 909.447.8254 | Fax: 909.305.8756 | www.idw.global The specifications contained herein are for illustrative marketing purposes only and are not intended to be relied upon in whole or in part. All creative works are the sole property of IDW, Inc. Any reproduction in part or as a whole without written permission from IDW, Inc. is prohibited.

Last Updated: December 21, 2018 5:54 PM