





G-2.5/GS-2.5

COUNTERTOP COOLER

G-Series Coolers

FEATURES

- Exterior Dimensions (WDH): 18.25" x 20.25" x 27.75"
- Internal Volume: 2.45 ft³
- Dynamic LED Lighting In Door Provides Enhanced Product Illumination While Greatly Reducing Energy Consumption
- Forced Air Refrigeration System For Fast Product Temperature
- High Impact Side Panel Graphics
- High Density Environmentally Friendly Insulation
- **Utilizes Climate-Friendly Natural Refrigerant**
- 1 Adjustable Powder-Coated Metal Shelves
- Double-Paned, Low "E", Self-Closing Glass Door
- **LED Interior Lighting**
- Durable Pre-Painted Steel Cabinet and Heavy Duty Inner Liner
- **Adjustable Temperature Control**
- 9' Heavy Duty Power Cord

CERTIFICATIONS

110_v

- UL471
- NSF/ANSI-7: Type 2 Display Refrigerator
- ENERGY STAR® Qualified









TECH SPECS

 Refrigerant
 R600a

 Amps
 .78A

 Volts/Hz
 110-120V/60Hz

Volts/Hz 110-120V/G

G-2.5/GS-2.5

COUNTERTOP COOLER

G-Series Coolers

igh Visibility LED Iluminated Logo in Door

SHIPPING SPECS

Gross Weight	
Carton Dims (WDH)	
Units per Pallet	
Shipping Options:	
Floor Loaded	20′ ~ 132
	40′HQ ~276
	53' [~] 312

DIMENSIONS

Exterior: 18.25"W x 20.25"D x 27.75"H

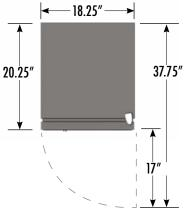
Interior: 15.125"W x 12"D x 23"H

Shelf: 14.25"W x 11.25"D

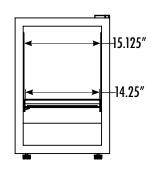
Internal Volume: 2.45 ft³

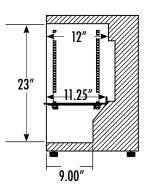
EXTERIOR DIMENSIONS





INTERIOR DIMENSIONS





PACKOUT CAPACITIES

		Facings		Deep	Total Capacity	Total Rows
Teez Can	2 Shelves	5	Х	4	= 55*	3
	Base	5	Х	3		
léoz Can	2 Shelves	5	х	4	= 55*	3
	Base	5	Х	3		
20 oz PET	1 Shelf	5	х	4	= 35**	2
	Base	5	х	3		

^{*}Additional shelves, beyond what is supplied with the cooler, may be required to achieve this maximum pack-out.
** 20oz pack-outs may vary depending on package size.