





# G-2.5/GS-2.5

## **COUNTERTOP COOLER**

G-Series Coolers

# **FEATURES**

- Exterior Dimensions (WDH): 18.25" x 20.25" x 27.75"
- Internal Volume: 2.45 ft<sup>3</sup>
- Dynamic LED Lighting In Door Provides Enhanced Product Illumination While Greatly Reducing Energy Consumption
- Forced Air Refrigeration System For Fast Product Temperature
- High Impact Side Panel Graphics
- High Density Environmentally Friendly Insulation
- **Utilizes Climate-Friendly Natural Refrigerant**
- 1 Adjustable Powder-Coated Metal Shelves
- Double-Paned, Low "E", Self-Closing Glass Door
- **LED Interior Lighting**
- Durable Pre-Painted Steel Cabinet and Heavy Duty Inner Liner
- Adjustable Temperature Control
- 9' Heavy Duty Power Cord

## **CERTIFICATIONS**

#### 110<sub>v</sub>

- UL471
- NSF-7, Type 2 Display Refrigerator
- ENERGY STAR® Qualified









### **TECH SPECS**

Refrigerant R600a .78A Amps 110-120V/60Hz Volts/Hz

**Compressor HP** 1/6

# G-2.5/GS-2.5

# **COUNTERTOP COOLER**

G-Series Coolers

igh Visibility LED in Door

#### SHIPPING SPECS

Gross Weight	
Carton Dims (WDH)	
Units per Pallet	
Shipping Options:	
Floor Loaded	20′ ~ 132
	40′HQ ~ 276
	53′ <sup>~</sup> 312

## **DIMENSIONS**

Exterior: 18.25"W x 20.25"D x 27.75"H

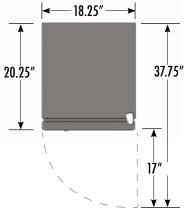
Interior: 15.125"W x 12"D x 23"H

Shelf: 14.25"W x 11.25"D

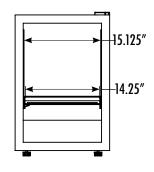
Internal Volume: 2.45 ft<sup>3</sup>

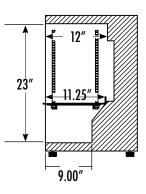
## **EXTERIOR DIMENSIONS**





## INTERIOR DIMENSIONS





### **PACKOUT CAPACITIES**

		Facings		Deep	Total Capacity	Total Rows
12oz Can	2 Shelves	5	х	4	= 55*	3
	Base	5	Х	3		
16oz Can	2 Shelves	5	Х	4	= 55*	3
	Base	5	Х	3		
20 oz PET	1 Shelf	5	х	4	= 35**	2
	Base	5	Х	3		

\*Additional shelves, beyond what is supplied with the cooler, may be required to achieve this maximum pack-out. \*\* 20oz pack-outs may vary depending on package size.

