

G-6c/GCG-6c

COUNTERTOP COOLER

G-Series Coolers

FEATURES

- Exterior Dimensions (WDH): 22.125" x 21.125" x 36.125"
- Internal Volume: 3.71 ft³
- Dynamic LED Lighting In Door Provides Enhanced Product Illumination While Greatly Reducing Energy Consumption
- Forced Air Refrigeration System For Fast Product Temperature Pull Down
- High Impact Side Panel Graphics
- High Density Environmentally Friendly Insulation
- **Utilizes Climate-Friendly Natural Refrigerant**
- 2 Adjustable Powder-Coated Metal Shelves
- Double-Paned, Low "E", Self-Closing Glass Door
- **LED Interior Lighting**
- Durable Pre-Painted Steel Cabinet and Heavy Duty Inner Liner
- Adjustable Temperature Control
- 9' Heavy Duty Power Cord

CERTIFICATIONS

110_v

- CETL & ETL Listed
- NSF-7, Type 2 Display Refrigerator
- ENERGY STAR® Qualified











TECH SPECS

 Refrigerant
 R600a

 Amps
 2.8

 Volts/Hz
 110-120V/60Hz

 Compressor HP
 1/6

SHIPPING SPECS

Gross Weight	117 lbs
Net Weight	104 lbs
Carton Dims (WDH)	25.5"x23"x38.25"
Units per Pallet	8
Shipping Options:	
Floor Loaded	20′ ~ 72
	40′HQ ~152
	53' ~ 208

DIMENSIONS

Exterior: 22.25"W x 21.5"D x 36.25"H

Interior: 18.68"W x 14.13"D x 23.25"H

Upper Shelf: 17.68"W x 8.27"D

Lower Shelf: 17.68"W x 11.95"D

Internal Volume: 3.71 ft³

PACKOUT CAPACITIES

		Facings		Deep	Total Capacity	Total Rows	_
12oz Can	Top Shelf	7 7	x	3	= 77	3	
•	+ Base Top Shelf	7	х	3	= 77	3	
16oz Can	1 Shelf + Base	7	Х	4			2 1
20 oz PET	1 Shelf + Base	6	×	4	= 48**	2	-

G-6c/GCG-6c

COUNTERTOP COOLER

G-Series Coolers

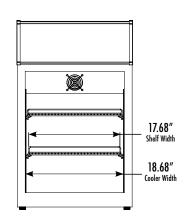


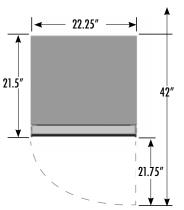


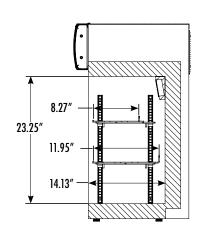
EXTERIOR DIMENSIONS



INTERIOR DIMENSIONS









** 20oz pack-outs may vary depending on package size.